



How climate change action is giving us wealthier, healthier cities

Based on the CDP responses from 110 global cities

Written by CDP www.cdp.net +44 (0) 207 970 5660 cities@cdp.net

In proud partnership with



Report analysis and information design for CDP by





"By reducing greenhouse gas emissions and better managing water resources, we will also have cleaner creeks, less air pollution, and other ancillary benefits."

Austin USA

The city government of Austin, Texas made the above remark this year as part of its response to CDP's annual questionnaire on climate change. The city's comment succinctly captures a feature that extends across many cities' CDP responses in 2013: the co-benefits of taking action on climate change in cities. Just as Austin finds additional health and air quality advantages in reducing greenhouse gas (GHG) emissions, many other cities around the world are finding that tackling climate change yields similar co-benefits, from improving efficiency to attracting new businesses.

In this report, CDP, C40 and AECOM present the results of our analysis of these benefits, based on the responses of 110 global cities to the 2013 CDP questionnaire.¹ The cities in this sample span the globe—from megacities like London, Tokyo, New York, and Jakarta to the small city of Oristano in Italy and Ouagadougou, the capital of Burkina Faso in West Africa. The sample includes more than 80% of the membership of C40 and represents the largest and most comprehensive collection of self-reported data on cities and climate change assembled to date by CDP.

The data from these cities makes clear that the benefit of taking action on climate change at the city level is not limited to reducing emissions or adapting to warmer temperatures. The cities in the survey are engaged on the issue of climate change, and, as a result, are saving money, creating more attractive investment environments, and enabling citizens to live healthier lives. In short, climate change action by local governments around the world is creating wealthier, healthier cities.

Key findings

1. Climate change action is making cities leaner and richer. One out of every two actions that cities are taking to reduce emissions in their municipal operations is focused on efficiency. Cities report nearly \$40 million in savings per year from tackling climate change.

2. Emissions reduction activities by cities are pro-business. 62% of actions that cities are taking to reduce GHG emissions at the city-wide level have the potential to attract new business investment and grow the economy. Furthermore, 91% of cities believe that working to combat climate change will lead to economic opportunities for their cities. Inaction could be costly—98% of cities say that climate change poses physical risks to their cities, including impacts to business.

3. Reducing emissions and adapting to climate change makes for healthier citizens. More than half of reporting cities (55%) are undertaking emissions reduction actions that promote walking and cycling, which directly and indirectly lead to improved public health. And over three-quarters of cities' reported adaptation actions will protect human health from the negative effects of climate change.



C40 is a network of the world's megacities taking action to reduce GHG emissions. In 2013, CDP and C40 Cities Climate Leadership Group (C40) mark three years of partnership on the effort to engage cities in climate change data reporting. C40 Chair. New York City Mayor Michael R. Bloomberg invited all 63 C40 Cities to participate through CDP's reporting platform - 53 cities responded. CDP and C40 will publish specific analysis on the C40 data in this year's sample later. For more information. please visit www.c40.org

A Note on the Text. All analysis and conclusions presented in this report derive from data reported by 110 cities in response to the CDP Cities 2013 questionnaire, unless otherwise noted. Percentages are based on the total number of cities that responded to the survey (110 cities), unless otherwise noted. Currency figures are given in US dollars. For question-byquestion results of the survey, please see our accompanying report, "CDP Cities 2013: Summary Report on 110 Global Cities."

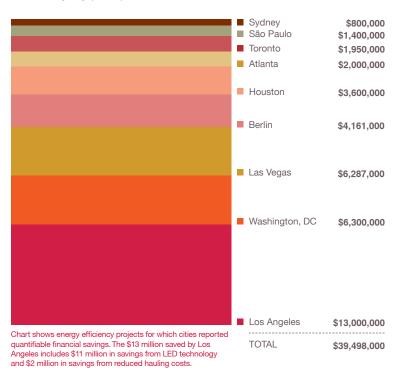
¹ CDP invited 240 cities to report this year; 110 responded by the deadline. To read the full-text response of any city in the survey, or for more information about any aspect of CDP's work with cities, please visit <u>www.cdp.net</u>. A full list of all reporting cities is available on page 16 of this report.

Driving efficiency and cost savings

In its drive to reduce its carbon footprint, the City of Sydney in Australia recently turned its attention to its electricity consumption. The city found that public lighting—including lighting for streets, parks, and walkways accounted for roughly a third of its total electricity use. As a result, the city became the first in Australia to roll out new, energy efficient LED lighting for its streets and parks. Over the next few years, Sydney will replace 6,450 conventional lights with LED technology, reducing its GHG emissions from lighting by 70%. The earth's atmosphere is not the only beneficiary—the city expects to save \$800,000 per year on its electricity bill.

As cities like Sydney strive to reduce GHG emissions, they are undertaking a diverse array of actions—from promoting renewable energy to expanding public transportation.

Fig 1 Reported annual energy efficiency savings By city (\$USD)



But the most common actions reported by cities focus on improving energy efficiency. Our research reveals that the three most popular activities to reduce emissions in municipal operations all focus on improving energy efficiency:

- 1. Reducing energy demand in buildings;
- 2. Improving fuel efficiency in municipal fleets;
- 3. Lowering energy consumption and maintenance costs of outdoor lighting.

These three specific activities alone comprise 25% of the more than 700 actions that cities are undertaking to reduce emissions in their municipal operations.² All together, one out of every two actions (54%) that cities are taking to reduce emissions in their municipal operations is focused on efficiency.³

These efficiency actions are leading to more savings for local governments—a powerful message for political leaders to send to their constituents. Los Angeles retrofitted 4,400 traffic signals and more than 100,000 streetlights, saving \$11 million per year in electricity and repair costs. Houston replaced the incandescent bulbs in its signalized intersections, realizing \$10,000 per day in savings. But it is not just LED street lighting that delivers a payback-cities are also cutting wasted energy from their buildings. Washington, DC, for example, began in 2004 to retrofit the 8,700 residential building units owned by the DC Housing Authority. To date, the program has retrofitted 5,400 units, saving \$3.9 million in electricity costs annually, as well as another \$2.4 million in operations and maintenance costs-all while leading to warmer. less expensive homes for residents. Cape Town has just secured more than \$1 million to invest in municipal building

² Note that the 700 actions referred to here are for municipal government operations. City governments are often responsible for two types of emissions reduction actions: those focused on the municipal government's own operational emissions, and those focused on reducing emissions in the city as a whole. CDP asks cities to report these two types of activities in separate places.

³ We define efficiency as any action that is designed to accomplish the same outcome with less input, usually in relation to energy. For a more complete definition, see Park, Chris, Dictionary of Environment and Conservation, Oxford University Press, 2007.

energy efficiency retrofits over the next three years, and St. Louis is in the process of improving the energy performance of its City Hall. Taken together, cities report that they are saving or plan to save nearly \$40 million per year on energy efficiency measures.

Data from these 110 cities shows that cities' actions to reduce GHG emissions also benefit the bottom line. In many places, these savings will provide a much more persuasive message than reductions in GHG emissions.

EXPERT INSIGHT

Leveraging finance for sustainable growth.

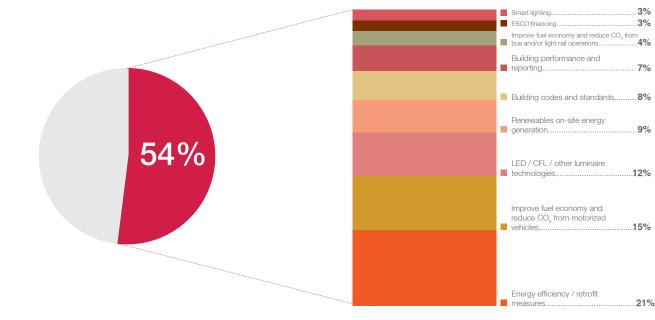
The world's cities face an immediate need to drive green growth, economic development, and build infrastructure that mitigates the causes and risks of climate change. The financing to do so, however, remains one of their most pressing needs – and challenges.

That's why last year C40 launched the Sustainable Infrastructure Finance Network, chaired by Chicago Mayor Rahm Emanuel and co-chaired by Basel Mayor Guy Morin. This network brings together C40 megacities and innovator cities from around the world to collaborate and build the capacity to meet urban infrastructure financing needs. The network has initially focused on sharing the successes and challenges of several cities, which have leveraged public and private investment these include Chicago's Infrastructure Trust, London's Green Fund, and Melbourne's Sustainable Melbourne Fund. The network is also working with private financial institutions, multilateral development banks and other investment experts to broker access to existing funds, and shape city-focused financial mechanisms for

the future. The dynamic exchange among cities and partners within C40's Sustainable Infrastructure Finance Network provides cities with the contacts, concepts, frameworks, and relationships to access the finance they need to grow.

C40 Cities

Fig 2 Municipal emissions reduction actions focused on efficiency % of actions



Only the most common actions are shown in detail above. Altogether 20 types of actions were reported that focus on efficiency.

Cities can work to decouple GDP growth from growth in GHG emissions.

SPOTLIGHT

Decoupling GDP and GHG growth.

Saving energy in municipal operations is not the only way that cities can improve their efficiency. They can also work to decouple GDP growth from growth in GHG emissions. We suggest one metric for comparing efficiency across cities-what we call "economic efficiency." CDP and AECOM analyzed cities in four regions to determine which cities create wealth most efficiently. We examined the total GHG emissions of a city as

well as its GDP and noted which cities produced the largest amount of GDP per tonne of GHG emitted. Then we took an average of the cities in each region.

Our analysis reveals that North American cities lag their European peers significantly in the amount of wealth that they produce per unit of GHG emitted. North American cities produce \$5,550 worth of GDP per tonne of GHG emitted, while European cities produce more than double that amount. In fact, both Latin American cities and Fast Asian cities—think of Buenos Aires and

Montevideo, Seoul and Tokyo —also outperform North American cities in terms of economic efficiency per tonne of GHG. As cities continue to invest in emissions reduction activities, they can expect to wring more wealth out of each tonne of emissions.



European cities sample: Amsterdam, Athens, Barcelona, Basel, Berlin, Copenhagen, Greater London, Hamburg, Istanbul, Lisbon, Madrid, Greater Manchester, Milan, Naples, Oslo, Paris, Rotterdam, Stockholm, Turin, Venice, Vilnius, Warsaw, Zaragoza, Zurich.

Latin American cities sample: Belo Horizonte, Bogotá, Buenos Aires, Cali, Caracas, Goiânia, Mexico City, Montevideo, Rio de Janeiro, Santiago, São Paulo.

East Asian cities sample: Kaohsiung, Hong Kong, Taipei, Tokyo, Seoul, Yokohama.

North American cities sample: Atlanta, Baltimore, Chicago, Cleveland, Dallas, Denver, Los Angeles, Miami, Minneapolis, Montreal, New Orleans, New York, Philadelphia, Portland, San Diego, San Francisco, St Louis, Toronto, Vancouver.

Source: GDP data from <u>https://cgidd.com/</u>

Attracting new business and investment

Energy efficiency alone is not enough to create wealthier cities—they also must attract and retain strong businesses that provide jobs and grow tax revenue. In addition, cities must protect their existing businesses from the increasing risks associated with warmer temperatures. CDP's review of city responses suggests that tackling climate change—through actions that both reduce GHG emissions and protect the city from the expected effects of climate change—is also helping cities to attract and retain business investment.

CDP, C40 and AECOM analyzed the more than 800 individual actions that cities are taking to reduce GHG emissions at the city-wide level to find out how many of these actions might make the city a more attractive location for business. We considered an activity to be helpful in making a city more attractive to business if academic research suggests that it can have an impact on economic growth in a city.⁴ For example, research shows that positive economic outcomes often stem from investments in public transit, increasing green space, and building infrastructure for walking and cycling, among other initiatives.⁵ Our analysis shows that 62% of all reported emissions reduction activities being undertaken by cities have the potential to make cities more attractive to businesses.



Only the most common actions are shown in detail above. Altogether 27 types of actions were reported that make cities more attractive to business.

5

4 The Organization of Economic Cooperation and Development (OECD), for example, defines "green growth" as: "Green growth means promoting economic growth while reducing pollution and GHG emissions, minimising waste and inefficient use of natural resources, and maintaining biodiversity." <u>http://</u> www.cecd.org/greengrowth/48224539.pdf

See, for example, a 2007 study from California, which linked light rail development to an increase in commercial property values near the light rail stations. See also a recent study by CEOs for Cities, which found that walkability also directly correlates with higher real estate values. Research on a project-byproject basis is needed to determine if each individual emissions reduction project cited here will yield economic benefits. <u>http://www.ceosforcities.org/research/walking-the-walk/</u> <u>http://trb.metapress.com/content/l832g82m232t4818/?genre=article&id=doi%3a10.3141%2f1805-02</u> 4%

4%

5%

6%

7%

8%

11%

Improve fuel economy and reduce CO, from motorized vehicles.......**10%**

Infrastructure for non-motorized

Energy efficiency/retrofit measures13%

transport.....

"

A city that is not paying attention to climate change will not be able to attract investors because the business environment is not conducive for sustainability. **J Pietermaritzburg** South Africa **F** The pursuit of advanced energy has become a centerpiece of economic development efforts in Northeast Ohio. **77 Cleveland** USA


City governments also anticipate that these improvements will make their cities better places to invest. 91% of cities believe that working to combat climate change will result in economic opportunities for their cities. The most frequently cited opportunity is the development of new businesses in the city—63% of cities report that they anticipate investment from businesses in new industries.

New York City, for example, reports that its "energy efficiency initiatives will result in new clean tech businesses." Changwon expects a similar co-benefit—the South Korean city hopes that its plans to utilize sewage sludge for bus fuel and to install solar power plants in unused areas will drive new business growth. Houston expects that the planned expansion to its light rail (a \$4 billion dollar investment) will bring economic benefits for both businesses and residents in the city, while Dallas sees the number of green jobs in the city rising as GHG emissions fall. Nearly every reporting city this year understands that climate change action creates economic opportunities—a powerful rebuke to constituencies that associate climate action with economic harm.

Is the investment paying off for cities? For some, the payback in new business has already begun. In Greater Manchester, one of the UK's largest cities, some 2,000 businesses employing 37,000 people supply low carbon goods and services in the city. According to the city government, the low carbon and environmental goods and services sectors are growing at over 4%, despite the ongoing UK recession. São Paulo, the largest city in Brazil and its financial hub, reports that the city has "already seen the arrival and development of an industry that promotes environmentally friendly goods and services, such as the clean energy industry associated with ethanol and electrical vehicles." The Detroit Free Press recently documented how growing interest in cycling in Detroit and elsewhere has given rise to a new business industry in Detroit—bicycle manufacturing. The Press reports that one of the entrepreneurs who launched a new bicycle manufacturing company was inspired by "urban planning trends."⁶

While tackling climate change presents a great chance for cities to attract new business, changes in the climate also bring about serious risks. 98% of reporting cities believe that their cities face physical risks from climate change, the highest percentage of cities in the three year history of the CDP questionnaire. Cities classify nearly half (48%) of these risks as both near-term and serious / extremely serious. Cities also believe that many of these risks may directly threaten the ability of businesses to operate. As a result, identifying and addressing these physical risks has an important co-benefit-helping protect businesses and ensuring an attractive business climate for the long-term.

The city of Belo Horizonte in Brazil, for example, is currently experiencing an increase in flooding due to storms. Among other effects, these floods result in losses for small business operators in the city, who lose product as well as other investments like furniture. Storms and flooding also snarl traffic, which prevents employees from reaching their workplaces. "If this situation persists or gets worse," notes the city government, "it may alienate potential Fig 5 Cities that say climate change presents an economic opportunity % of cities

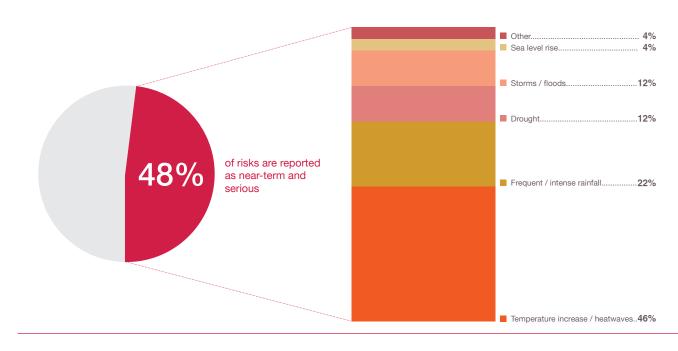


6 "Metro Detroit Draws 2-wheel Makers as Bicycling on the Rise," *Detroit Free Press*, 6 May 2013. http://www.freep.com/article/20130506/BUSINESS06/305060015/bicycle-making-detroit-bike-trend

8



Fig 7 Physical risks reported as near-term and serious % of risks



entrepreneurs." Guayaquil, Ecuador's largest city, also reports that businesses in the city center have suffered physical and infrastructure damage as a result of adverse weather conditions. Even when storms and flooding do not cause damage, they reduce the flow of consumers, which has an adverse effect on sales.

The governments of Belo Horizonte and Guayaquil are making special efforts to protect their cities from the effects of climate change. Many of these efforts also have the added benefit of protecting businesses. Belo Horizonte is working to improve the city's storm water and transport infrastructure, which will reduce flooding and keep its traders safer. San Francisco is undertaking studies to account for how climate change may affect the city, then taking action accordingly. The city will build new infrastructure to deal with storm surge, storm intensity, and sea level rise, ensuring maximum resiliency for businesses, among others. Cities' efforts to protect their residents and infrastructure from climate change are keeping cities safe for business.



EXPERT INSIGHT

Recovering from Hurricane Sandy.

When it comes to climate change, New York City has long been considered a leader in long-term sustainable planning, but Hurricane Sandy was a wake-up call to all New Yorkers. In December 2012, Mayor Bloomberg announced the Special Initiative for Rebuilding and Resiliency (SIRR) and tasked it to address how New York City can rebuild to be more resilient in the wake of Sandy but with a renewed focus on: how to improve citywide infrastructure and

building resilience in the medium and long term; and how to rebuild locally in order to help Sandyimpacted communities become more resilient. SIRR addresses these challenges by investigating three key questions:

1) What happened during and after Sandy and why?

2) What is the likely risk to New York City as the climate changes and the threat of sea level rise, future storms and severe weather increases?

3) What do we do with citywide infrastructure

and buildings? And in Sandy-impacted neighborhoods?

In New York City alone, direct and indirect losses from Sandy amounted to around \$19 billion in damages. Using the best science available to forecast long-term risk, there will likely be a greater number of the most intense hurricanes. The probability of a storm causing New York City as much economic damage as Hurricane Sandv will increase by 17% by the 2020s and by 40% by the 2050s. In the face of this incentive to act now, SIRR has produced a comprehensive final

report directed at midand long-term resiliency measures that presents policy recommendations, infrastructure priorities, and community plans, and identifies sources of long-term funding. You can find the report on www.nyc.gov/resiliency

> New York City Office of Long-Term Planning and Sustainability

"

The economic damage of flooding will rise four-fold by 2050. Commercial and industrial sectors will suffer substantially.

Chicago is investing in creating jobs and economic growth through sustainability. Building a healthier, more livable and economically vibrant city will be aided by more than \$8 billion in public and private investments being made over the next decade. **J Chicago** USA



EXPERT INSIGHT

When it comes to sustainability and business growth is the choice still either/or?

City governments around the globe must constantly balance the need to improve the environment while driving business growth. For a long time, there was the belief that measures that addressed climate change would be a burden on business.

But recent advances in technology that make buildings smarter and more efficient are both good for the environment and equally good for business. Internet technology that transformed communications and commerce is now entering an industrial phase that will transform how machines communicate and buildings operate.

For example, we are providing technology that observes how a building is used. With flexible, dynamic work forces, buildings aren't always operating from 9 to 5, Monday through Friday. Smart Building technology enables productivity by waking up the building when and if employees are present and shifting to energy saving mode when the workforce is away. Smart Building technology can also observe the weather and adjust lighting levels to respond to a sunny or gray day. And by remotely monitoring building systems and

equipment, we help drive cost effective, preemptive equipment adjustments that save energy. All this will drive important carbon reductions but will also drive business growth.

At Jones Lang LaSalle, we believe that Smart Buildings are a nobrainer. First and foremost they're good for business - which will ultimately drive emissions reduction too.

> Dan Probst Chairman, Energy and Sustainability Services Jones Lang LaSalle



Building healthier cities

Natural disasters threaten business continuity in cities; more importantly, they pose serious risks to the health and safety of city residents. By taking steps to protect urban infrastructure from the impacts of climate change, city governments are also protecting their residents' life and health. At the same time, city governments' activities to reduce GHG emissions are encouraging healthier citizens. Taken together, our analysis shows that the efforts that city governments are making to reduce their GHG emissions and adapt to the effects of climate change are creating healthier cities.

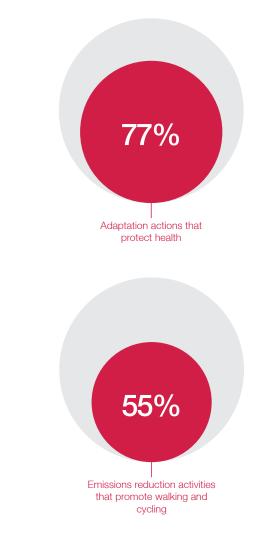
CDP. C40 and AECOM first examined the efforts that cities are making to adapt to the effects of climate change. We analyzed which of these efforts might also vield the welcome co-benefit of improving human health or protecting human life. The analysis shows that more than three-quarters (77%) of reporting cities are undertaking actions to adapt to climate change that will also protect life and health. Cities are improving infrastructure, like storm water management, which is designed to reduce flooding, thereby reducing the spread of contaminated water. Cities are also battling the poor air quality that comes with hotter days by, for example, restricting automobile use on certain days. Fewer automobiles on the road means fewer particulate emissions, a leading cause of asthma and other respiratory illnesses.7

Mexico City, for example, is confronting the climate-related spread of disease head-on. The city expects more frequent heat waves in the short-term; these events present an increased risk of the spread of disease in the city. So the city has worked to improve its epidemiological monitoring during summers. This monitoring has helped the city to uncover a major cause of gastrointestinal sickness: street food that is inadequately preserved during periods of warmer temperatures. "The impact derived of warmer

7 NRDC Website, "Asthma and Air Pollution." Accessed on 6 June 2013. http://www.nrdc.org/health/effects/fasthma.asp

days has been verified recently," reports the city government. "The local Secretary of Health reports more gastrointestinal cases in the population." The city has recently increased its prevention actions during heat waves to reduce the spread of these germs, especially among the elderly. As a result of these efforts, residents will benefit from reduced risk of illness when heat waves strike.





Flooding also presents an immediate health risk for many city governments across the world, and many cities are battling the health effects that accompany rising waters. Cape Town, for example, is experiencing flooding as a result of increased rainfall and storm surges. "Flooding in informal settlements," notes the city government, "is a major health risk as it increases the spread of water-borne diseases such as cholera and typhoid." The city is confronting this threat through stringent "no-development" lines, coastal vulnerability mapping, and by maintaining its storm water runoff infrastructure.

Adaptation actions are not the only activities that are helping local governments to create healthier cities. Cities' GHG mitigation actions are also leading-both directly and indirectly-to improved citizen health. More than half of reporting cities (55%) are undertaking emissions reduction actions that directly or indirectly promote walking and cycling. These cities are building infrastructure for pedestrians and cyclists, improving access to public transit, and increasing density. Research shows that these types of activities can have a direct impact on the health of city residents. For instance, a study from the University of Utah showed that more walkable cities reduce the risk of obesity in citizens.⁸ And a study of New Yorkers' commuting habits showed that good health was more common among residents who walked or biked to work.9

Buenos Aires has invested heavily in infrastructure to promote cycling and decrease private vehicle ownership. The city has installed more than 100km of bicycle paths, which intersect with major public transit access points. And the city's free bicycle program—launched in 2010 currently features more than 1,000 available bicycles, which can be accessed at 28 docking stations. Porteños (as residents refer to themselves) make 4,200 trips a day using the system. According to the city government, "Bicycles are one of the most economical means of transport, while at the same time improving health."

Emissions reduction activities can have beneficial effects for human health in other areas as well. Air quality, for example, can improve significantly as cities close coalfired power plants. Chicago has recently announced that it will close two coal-fired power plants-called Crawford and Fiskby the end of 2014, working in conjunction with public health groups. Similarly, other cities, including Stockholm, Oslo, Montreal, Baltimore and New York, are looking to replace old, dirty fuel oil burning boilers in buildings with natural gas burning appliances. Not only do these actions decrease GHG emissions but there are often considerable air quality and public health benefits. Traffic management is another win-win. Los Angeles has synchronized 100% of its traffic lights to reduce the amount of time drivers spend waiting at red lights, saving one million tonnes of CO₂e and reducing particulate emissions. By tackling climate change, city governments can also address some of the pressing health issues in their cities.

SPOTLIGHT

Maximizing wealth and health through master planning.

One of the methods that cities use to manage the intersecting demands of reducing GHG emissions, preparing for climate change, and promoting and protecting healthy lifestyles is through master planning. Houston, for instance, is aiming to develop multi-use urban centers in many locations throughout the city. The city government expects its plans to lead to "improved air quality, reduced GHG emissions and better public health which results in an enhanced quality of life for all Houstonians."

Stockholm also uses master planning to promote health and quality of life. The city government writes that "an important basic idea within the city's Masterplan is that it should be easy, safe and pleasant to walk in the city." Overall, 64% of cities (71 cities) report that they incorporate GHG reductions into their master planning process, suggesting that many cities are already well-placed to maximize benefits from emissions reductions.

^{8 &}quot;This Old Healthy House: Obesity Linked to Newer, Less Walkable, Neighborhoods," University of Utah website. Accessed 6 June 2013. <u>http://unews.utah.edu/old/p/072808-1.html</u>

^{9 &}quot;New Report from the Health Department Links Active Transportation to Better Health," NYC.gov website. Accessed 6 June 2013. <u>http://www.nyc.gov/html/doh/html/pr2009/pr077-09.</u> <u>shtml</u>

"

Every flood that brings dirty water inside houses will bring the risk of some diseases like leptospirosis, and even dengue fever and, thus, more demand for public health service. **J** Belo Horizonte Brazil

"

Untreated waste water pollutes surface and underground water sources, which affects the community health and business activities. **J** Hanoi Vietnam


"

The projected increase in heavy rainfall events will increase the probability and impact of surface water and tidal flooding. This is likely to impact on the health of Londoners and visitors. **J Greater London** UK

"

Bearing in mind the benefits of a city with fewer private cars and more bicycles, regarding travel time, air quality, population health, among others, the city has launched zero interest rate loans for bike purchase. **J Buenos Aires** Argentina





Conclusion

Climate change action by city governments can yield strong and clear advantages for their citizens and businesses beyond simply being good for the planet. Our analysis shows that cities are realizing additional gains by acting to combat climate change in their cities—gains that are helping them create wealthier, healthier cities.

We acknowledge that, in some cases, cities are pursuing activities in part because of the co-benefits associated with the investment. For example, the financial payback on an energy efficiency project may drive its adoption, especially in cities where climate change action is unpopular. Similarly, ensuring public health and safety in cities has long been an objective of many local governments-witness the investments in policing, road safety, urban design, and traffic management that mayors have undertaken around the world in the last 50 years. Our conclusions serve to underscore the link between acting to mitigate climate change and the broader economic, social, and environmental benefits that can accrue to cities as a result. Further, our conclusions point to potentially catastrophic costs arising from inaction-costs that could harm businesses and drive up health costs.

There is a link between acting to mitigate climate change and broader economic, social and environmental benefits.

The story is just beginning. More research is needed to determine the cumulative effect of this climate change action in cities. For example: Does climate change action by a city lead to better health outcomes over the long term? Are cities with advanced climate change action efforts more likely to grow their economies faster? These questions are beyond the scope of our research, but they present intriguing opportunities to examine the theme of cities and climate change in more depth. More robust city data is crucial to these future efforts. We encourage more cities around the world to take up the call of reporting annually on their climate change efforts through CDP.

List of reporting cities in 2013:

City of Abidian Abuja, FCT Addis Ababa City Administration* Ansan Metropolitan Government City of Amsterdam³ City of Athens* City of Atlanta City of Baltimore Bangkok Metropolitan Administration* Ajuntament de Barcelona* Alcadia Distrital de Barranquilla Basel-Stadt* Municipality of Belo Horizonte Bogotá Distrito Capital Bornova Municipality City of Buenos Aires* Municipality of Campinas City of Cape Town Alcaldía Metropolitana de Caracas* Changwon City' City of Chicago' City of Copenhagen City of Dallas City of Detroit Dublin City Council Santiago de Guayaquil Free and Hanseatic City of Hamburg City of Houston* Incheon Metropolitan Government Istanbul Metropolitan Municipality Prefeitura Municipal de Jaguaré City of Johannesburg' Village of Kadiovacik Kampala City Kaohsiung City Government City of Lagos* City of Las Vegas Metropolitan Municipality of Lima* City of Lisbon

Greater London Authority* City of Los Angeles Municipalidad de Magdalena del Mar Greater Manchester City of Melbourne' Mexico City City of Miami Comune di Milano* City of Minneapolis Ville de Montréal Municipalid de Montevideo City of New Orleans* New York City* Commune de Ouagadougou City of Philadelphia* Comune di Piacenza City of Pietermaritzburg City of Portland, Oregon Prefeitura do Rio de Janeiro* Municipality of Reci Gemeente Rotterdam* City of Salvador San Salvador Prefeitura de São Paulo' Seoul Metropolitan Government* City of Stockholm* City of Sydney Taipei City Government Tokyo Metropolitan Government* Comune di Torino City of Toronto* Comune di Venezia Vilnius City Municipa ality City of Warsaw* Washington, DC* Wonju Metropolitan Government. City of Yokohama*

*Denotes C40 city

Important notice

The contents of this report may be used by anyone providing acknowledgement is given to CDP. This does not represent a license to repackage or resell any of the data reported to CDP and presented in this report. If you intend to do this, you need to obtain express written permission from CDP before doing so. CDP and AECOM Technical Services, Inc. (AECOM) prepared the data and analysis in this report based on responses to CDP Cities 2013 information request. CDP and AECOM do not guarantee the accuracy of completeness of this information. CDP and AECOM make no representation or warranty, express or implied, and accept no liability of any kind in relation to the report including concerning the fairness, accuracy, or completeness of the information and/or opinions or other data contained herein. All opinions expressed herein by CDP and/ or AECOM are based on their judgment at the time of this report and are subject to change without notice due to economic, political, industry, and firm-specific factors. Guest commentaries, where included in this report, reflect the views of their respective authors. CDP and AECOM and their atfiliated member firms or companies, or their respective shareholders, agents, members, partners, principals, directors, officers, and/or employees, may have a position in the securities discussed herein. The securities mentioned in this document may not be eligible for sale in some states or countries, nor are they suitable for all types of investors; their value and the income they produce may fluctuate and/or be adversely affected by exchange rates. 'CDP' refers to Carbon Disclosure Project, a United Kingdom company limited by guarantee, registered as a United Kingdom charity number 1122330. AECOM is a global provider of professional technical and management support services to a broad range of markets, including design, planning, environment and infrastructure. Through their work, they create, enhance and sustain the world's built, natural and social environments.

Acknowledgements

CDP, C40 and AECOM would like to thank the following organizations for their assistance in developing this report: Dan Probst, Jones Lang LaSalle; New York City Office of Long-Term Planning and Sustainability

Imagery and graphics credits

Aerial images of participating cities sourced by AECOM via Shutterstock. Graphic design and information charts by AECOM (Daniel Elsea).



CBP000486290512280

This paper has been carbon balanced.

What does this mean?

9

9

Carbon balancing tackles climate change through projects that both offset carbon dioxide (CO2) emissions and conserve biodiversity.

Through land purchase of ecologically important standing forests under threat of clearance, carbon is locked that would otherwise be released. These protected forests are then able to continue absorbing carbon from the atmosphere. Referred to as REDD (Reduced Emissions from Deforestation and forest Degradation), this is now recognised as one the most cost-effective and swiftest ways to arrest the rise in atmospheric CO2 and global warming effects.

This carbon balanced paper has, with the World Land Trust, already saved 40,770 tonnes of CO2 protecting 1,677 acres of threatened forest and natural habitat. That's equivalent to 830 football pitches.

If you want to do more, specify paper that's been a carbon balanced.

You can find more about the World Land Trust's Carbon Balanced programme at: www.carbonbalanced.org

PAPER Product:

1

7

Total£0.00 Land preserved (sq. metres) by balancing order:16.46

...... Revive 100 White Offset 80 - 190

LELLER

9 8 ad

時種物料

faile of

to shall

COLUMN DE LA COLUMN

NRE 1.13

1

14

,

CDP contacts Paul Dickinson Executive Chairman

100

Paul Simpson Chief Executive Officer

Nigel Topping Chief Innovation Officer

- -

in the second

F

Authors Conor Riffle Head of Cities

Kyra Appleby Account Manage

Pauline Martin Project Officer

New?

CDP 40 Bowling Green Lane London EC1R 0NE United Kingdom Tel: +44 (0) 20 7970 5660 Fax: +44 (0) 20 7691 7316 www.cdn.pet www.cdp.net cities@cdp.net @CDP

CDP Board of Trustees Chair: Alan Brown Schroders

Ben Goldsmith WHEB Group

 \mathbf{n}

Chris Page Rockefeller Philanthropy Advisors

Takejiro Sueyoshi Jeremy Smith Berkeley Energy

Christoph Schröder TVM Capital

AECOM team Gary Lawrence Chief Sustainability Officer

.....

Claire Bonham-Carter Director of Sustainable Development

Alexander Quinn Director of Sustainable Economics

Vanessa Lauf Economist

David Levin Sustainability Consultant

Daniel Elsea Creative Director

Contact Claire Bonham-Carter AECOM +1 415 955 2800 claire.bonham-carter@aecom.com www.aecom.com/News/Sustainability

Seth Schultz Director of Research

C40 team Amanda Eichel

Kerem Yilmaz Director of Research Projects

Director of Initiatives and City Support

Michael Marinello Director of Communications

Brooke Russell Director of Communications, Editorial and Content

Lead Sponsors



IN STATE

